Proceedings of the 17th Plastic Pipes Conference PPXVII September 22-24, 2014, Chicago, Illinois, USA

ADVANCED PE100 GRADE WITH AN EXCELLENT BALANCE BETWEEN DURABILITY AND PROCESSABILITY

Tomomi Hiramoto Japan Polyethylene Corporation Kawasaki, Kanagawa, Japan **Tetsuya Yoshikiyo** Japan Polyethylene Corporation Kawasaki, Kanagawa, Japan

ABSTRACT

Polyethylene has been used for various pipe applications. In particular the use of PE100 material has been expanding in pressure pipes for gas and water service. In general, PE100 materials have very high molecular weight component in order to improve the performance of durability, so they have high viscosity and their processability are usually poor. Responding to increased demand of PE100 pipes in the market, requirements for the improved production efficiency are growing. To meet those customer needs, we developed a new PE100 grade which has an excellent balance between durability and processability. In PPXIII, we have reported PE100 grade (NOVATECTM HD HE212W, HLMFR=9g/10min) which has extraordinary resistance to slow crack growth (SCG); notch pipe test (NPT) >20,000h, using our Advanced Multi-modal Slurry Loop Process (AMSLP), which has 3 cascade reactors, and a high performance catalyst. As a result of further refining on this technology, we have succeeded in developing a new PE100 grade (NOVATECTM HD HE222W) which has the best balance between flowability and SCG resistance. The new PE100 grade whose HLMFR is 18g/10min shows excellent processability, for example, >10% less extrusion load, >20% less injection pressure and better surface finish of injection molded fittings than a conventional one. Moreover, it is possible to mold at lower temperature. Lower processing temperature decreases the risk of processing defects such as burn particles and die drool, it also contributes to energy saving. These features are expected to drastically improve production efficiency of both pipe extrusion and fitting injection. Regarding the durability of the new PE100 grade, it keeps very good SCG resistance level. NPT result of >5,000h determined at our laboratory is far more superior to the specification in ISO 4427 and ISO 4437. We believe that our new PE100 grade can contribute to the further growth of plastic pipe industry.

INTRODUCTION

Advantages of polyethylene pipe

Polyethylene (PE) has already established and is expanding its position as a major material for many pipe applications based on its excellent characteristics such as light weight and flexibility for easy handling and its superior chemical stability. The flexibility of PE pipe gives it a great ability to follow the ground movement. Even in the Great East Japan Earthquake (magnitude 9.0) that occurred on March 11, 2011, no damage of PE pipe system (for water supply) was reported in spite of its terrible shock.¹ Excellent strength of PE pipe system to the earthquake is now widely acknowledged in Japan, and PE pipe system is governmentally recommended as one of the earthquake-resistant pipe systems.

Globally, PE100 market is rapidly expanding based on its reliability for gas and water delivery services, together with the spreading of larger diameter pipes and reduced cost installation technologies such as no-dig and no-sand method, which is realized by the successful development of PE100 materials with superior SCG resistance.

Recent needs for PE100 material

With the growing concerns for environmental issues such as global warming caused by Green House Gas emissions and natural resources depletion, suitable measures to reduce such environmental impacts are strongly required these days. In that context, needs for PE100 material that reduce the energy consumption and the loss in pipe and fitting molding process are increasing.

To reduce the energy consumption, or to improve the energy efficiency of the molding, improvement of the flowability of the material is necessary. Easier flow material, which means the low viscosity at the molding shear rate, can reduce the motor load, material temperature and material pressure. Low motor load directly leads to the reduction of the energy consumption. Low material

temperature reduces the cooling energy and time, so it has the possibility to increase the production speed. And low material temperature also can contribute to decrease the risk of processing defects such as burn particles and die drool. Low material pressure can lead to the extended life time of machine and mold. All these improvements mentioned above also lead to production cost reduction.

Regarding the injection molded fittings, the poor processability of conventional PE100 material has been a big issue. Low flowability of the material makes the surface finish of the fittings very bad and often causes warpage problems, reducing the design freedom of the fittings. So, PE100 material with high flowability is now strongly required also from the view point of product quality of the fittings.

Although we stated the needs to improve the flowability of PE100 material, PE100 material of course must have durability and strength that are required by the standards (ISO 4437 for gas, ISO 4427 for water).

To keep or further increase reliability for PE100 material, new high flow PE100 material should have far higher values than those required in the standards, not just meeting the requirements. In Table 1, we summarize recent needs for PE100.

Market Needs	Material Property (Required)	Expected effects	
Reliability	Sufficient SCG /RCP	 Increase of product reliability Meeting new installation methods (No-sand, No-dig etc.) 	
Production efficiency	Good processability	 Energy saving during molding Loss reduction Flexibility increase of the fitting design Life time extension of molding machine and mold 	

 Table 1
 Recent market needs and requirements for PE100 material

NEW MATERIAL DEVELOPMENT

To meet recent needs for PE100 material, we started the development of new PE100 grade which has an excellent balance between durability and processability.

Generally, PE100 material for pressure pipe application is bimodal product which consists of 2 components, low density high molecular weight component (HMWC) and high density low molecular weight component (LMWC). The higher the ratio of HMWC is to improve strength and durability of the material, the poorer the material flowability becomes. Oppositely, the higher the ratio of LMWC is, the lower the product durability becomes. For these reasons, it is not easy to increase flowability of PE100 material keeping its excellent strength and durability.

In our previous study which we reported in PPXIII, we mentioned that concentrating co-monomer in HMWC and distributing comonomer evenly within the molecule are two important factors in order to develop excellent durability material². To realize such molecular architecture, we also mentioned our Advanced Multi-modal Slurry Loop Process (AMSLP) and our high performance catalyst. AMSLP is our original process with 3 cascade reactors and is capable of precise control of each molecular weight component. And our high performance catalyst has a feature of high co-polymerization ability and even co-monomer distribution in PE molecule. In order to achieve an excellent balance, we studied more precisely the relationship between molecular architecture and polymer properties, using AMSLP and our high performance catalyst.

In this study, we used C_L/C_H and $T\beta\delta/T\delta\delta/C$ as indicators to show the state of co-monomer incorporation which affect the durability of the material. C_L/C_H indicates the co-monomer concentration ratio of LMWC to HMWC. We measured the C_H directly by using C-13 NMR³. Regarding C_L , we calculated the value using C_H and co-monomer concentration of the whole polymer. The lower C_L/C_H value is, the more the co-monomer is concentrated in the HMWC. $T\beta\delta/T\delta\delta/C$ is also calculated from the C-13 NMR spectrum⁴, ⁵. As shown in Fig. 1, $T\beta\delta$ means the number of the successive incorporation of two co-monomers, calculated from the height of 36.0 ppm peak. T $\delta\delta$ means the number of the isolated co-monomer incorporation, calculated from the height of 38.1 ppm peak. C means the co-monomer content of the whole polymer. The lower $T\beta\delta/T\delta\delta/C$ value is, the more evenly the co-monomer is incorporated in PE molecular chain.

As a result of further study and refining of the AMSLP technology, we developed a new PE100 grade (NOVATECTM HD HE222W) which has an excellent balance between durability and processability. Table 2 shows the summery of our study on the molecular architecture. The SCG resistance was estimated with our evaluation method, Accelerated Full Notch Creep Test (FNCT). The details of this test method are shown in Fig. 2. This test result has a good correlation with notch pipe test (NPT)⁶ result measured according to ISO 13479. Fig. 3 shows the correlation between Accelerated FNCT and NPT.

In Table 2, PE-1 is a bi-modal material produced using conventional 2 staged cascade reactor, whose HLMFR is 9g/10min. NOVATECTM HD HE212W is a PE100 material produced using AMSLP with excellent SCG resistance we previously reported in PPXIII, whose HLMFR is the same as that of PE-1. As shown in Table 2, both C_L/C_H and T $\beta\delta$ /T $\delta\delta$ /C of NOVATECTM HD HE212W are lower than those of PE-1, this means that co-monomer of NOVATECTM HD HE212W is more concentrated in HMWC and more evenly incorporated in PE molecular chain than those of PE-1. We think that this difference is the reason why Accelerated FNCT value of NOVATECTM HD HE212W (550h) is nearly 8 times higher than that of PE-1 (70h).

In the development of NOVATECTM HD HE222W, we tried to enhance the concentration of co-monomer in HMWC, or tried to reduce the C_L/C_H value, by optimally adjusting the polymer content, molecular weight and co-monomer content of each of the 3 stages. As shown in Table 2, C_L/C_H value of NOVATECTM HD HE222W (0.08) is the lowest in these three materials. We think that this low C_L/C_H makes it possible for NOVATECTM HD HE222W to have high Accelerated FNCT value of 350h which is 5 times higher than that of PE-1, in spite of high HLMFR (18g/10min) of NOVATECTM HD HE222W which is twice of that of conventional bimodal PE (PE-1).

		PE-1	NOVATEC TM HD HE212W	NOVATEC [™] HD HE222W
Process	—	2-stage polymerization	AMSLP	AMSLP
Catalyst	_	High performance catalyst	High performance catalyst	High performance catalyst
HLMFR	g/10min	9	9	18
Density	kg/m ³	950	948	950
Co-monomer	-	Hexene-1	Hexene-1	Hexene-1
C (co-monomer concentration)	mol%	0.42	0.55	0.42
C_L/C_H	-	0.40	0.16	0.07
Τβδ/Τδδ/C	-	0.14	0.09	0.08
Accelerated FNCT	h	70	550	350

 Table 2
 Summary of our molecular architecture study

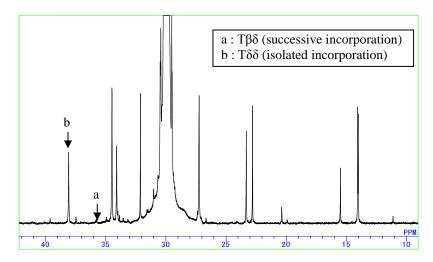
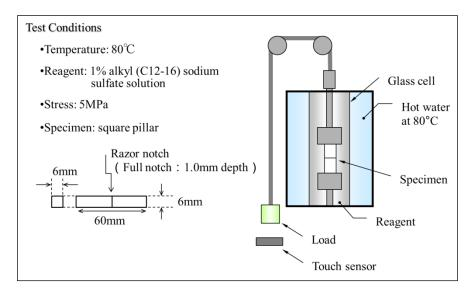
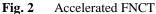


Fig. 1 C-13 NMR spectrum





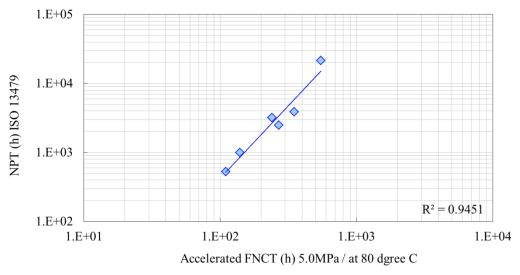


Fig. 3 Relationship between Accelerated FNCT and NPT

EVALUATION RESULTS OF NEW HIGH FLOW PE100 (NOVATEC[™] HD HE222W)

We evaluated practical properties required for PE100 material and processability for pipe extrusion and injection molding of NOVATECTM HD HE222W.

In Table 3, we summarize the evaluation results of this New PE100 grade (NOVATECTM HD HE222W) together with those of our other commercial PE100 grades. NOVATECTM HD HE212W is also PE100 material produced using AMSLP, whose HLMFR is 9 g/10min and its SCG resistance is the most excellent. PE-A and PE-B are our previous PE100 grades produced using conventional 2 staged cascade reactor. HLMFR of PE-A is 17g/10min, nearly the same level of NOVATECTM HD HE222W. HLMFR of PE-B is 9 g/10min, the same as that of NOVATECTM HD HE212W.

Fig. 4 shows the shear rate dependences of viscosity. These data were measured using capillary rheometer (test temperature : 190 degree C, capillary diameter (D) : 1.53mm ϕ , length (L) : 25.43mm). The melt viscosity of NOVATECTM HD HE222W in high shear region is the lowest among them. These results show that NOVATECTM HD HE222W is an appropriate material for especially injection molding.

Accelerated FNCT (specimens were made by press molding) and NPT were performed for estimation of the SCG resistance. It turned out that NOVATECTM HD HE222W excels the other PE100 materials produced by conventional technology in the SCG resistance in spite of its highest HLMFR of 18g/10min.

Property	Unit	Method	NOVATEC TM HD HE222W	NOVATEC TM HD HE212W	Commercial PE-A	Commercial PE-B
HLMFR	g/10min	ISO 1133	18	9	17	9
FRR(21.6/2.16)	-	ISO 1133	150	180	140	180
Density	kg/m ³	ISO 1183	950	948	949	950
Class		_	PE100	PE100	PE100	PE100
Process		_	AMSLP	AMSLP	2-stage polymerization	2-stage polymerization
Notch pipe test	h	ISO 13479	3,900*	21,700*	2,500 **	_
Accelerated FNCT	h	-	350	550	270	130
Charpy impact strength at 23 degree C	kJ/m ²	ISO 179	22	34	20	20
Charpy impact strength at -20 degree C	kJ/m ²	ISO 179	9	19	9	10
RCP-S4	bar	ISO 13477	_	> 25 *	> 16 **	_
Co-monomer	-	-	Hexene-1	Hexene-1	Hexene-1	Butene-1

 Table 3
 Typical properties of NOVATECTM HD HE222W compared with commercial PE100 materials

* determined at EXOVA ** determined at Kiwa Gastec Certification

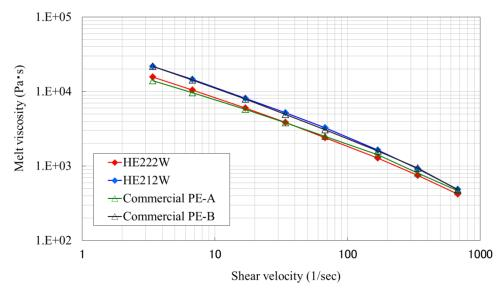


Fig. 4 Shear rate dependence of viscosity at 190 degree C

Although HLMFR of NOVATECTM HD HE222W is very high as PE100 material, the value of the NPT is 7 times higher than the required value (500h) in water and gas pipe application (ISO 4427⁷/4437⁸). This result indicates the balance between the durability and the flowability of NOVATECTM HD HE222W is excellent. Fig. 5 shows the result of hydrostatic strength measured according to ISO 9080⁹. There was no brittle failure at all temperatures until 10,000h. And break time of NOVATECTM HD HE222W at 20 degree C under 12.4 MPa hoop stress was over 500h. This result shows that NOVATECTM HD HE222W has enough durability as well.

C under 12.4 MPa hoop stress was over 500h. This result shows that NOVATECTM HD HE222W has enough durability as well. Regarding rapid crack propagation (RCP) properties of NOVATECTM HD HE222W, although we have not yet carried out the test, comparing the Charpy impact strength of NOVATECTM HD HE222W with that of PE-A, we consider that S4 (small-scale steady-state) RCP¹⁰ performance of NOVATECTM HD HE222W will be the same level (>16 bar, at 0 degree C) as that of PE-A¹¹.

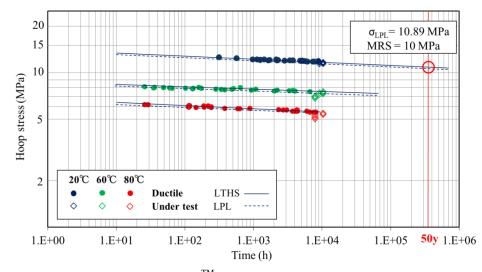


Fig. 5 Hydrostatic strength data of NOVATECTM HD HE222W : determined at EXOVA

We evaluated the extrusion properties using the pipe extrusion machine. The test was carried out with 45mm screw diameter, 33 L/D Krauss-Maffei pipe molding machine at 200 degree C. Fig. 6 shows the relationship between output and motor current. The motor current value of NOVATECTM HD HE222W is lower than those of conventional PE100 materials. Fig. 7 shows the relationship between output and molding pressure. The molding pressure value of NOVATECTM HD HE222W at the same output is extremely small compared with those of conventional PE100 materials. From these results, we think that NOVATECTM HD HE222W could be extruded at lower temperature compared with other conventional PE100 materials due to its superior high flowability. As the merits of molding at low temperature, reduction of extrusion defects such as burn particles and die drool, and increase of production rate by shortening cooling period could be expected.

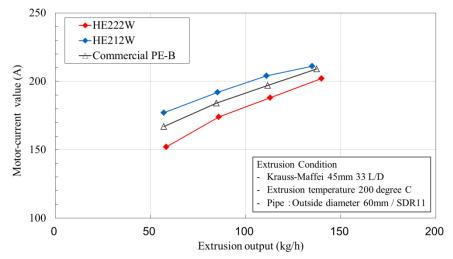


Fig. 6 Processability data-1: relationship between output and motor-current

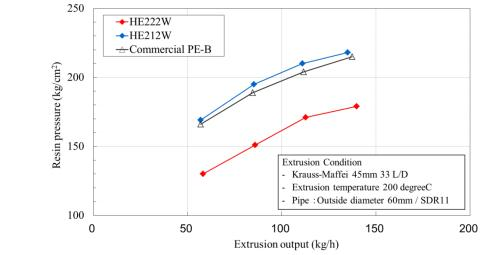


Fig. 7 Processability data-2: relationship between output and material pressure

We evaluated the processability for injection molding by the spiral flow test. The data of this test are shown as the flow length at respective injection temperature. We used FANUC injection molding machine and the Archimedean spiral mold (10mm width, 2mm thickness, 2,000mm maximum length, mold temperature at 40 degree C). Fig. 8 shows the spiral flow test specimen. The results are shown in Fig. 9. The spiral flow length of NOVATECTM HD HE222W at 230 degree C is 30% longer than that of the NOVATECTM HD HE212W whose HLMFR is 9g/10min, and 10% longer than that of PE-A whose HLMFR is 17g/10min. Furthermore, the length of NOVATECTM HD HE222W at 210 degree C is the same as or longer than that of the commercial PE-A at 230 degree C. From these results, we think that NOVATECTM HD HE222W could reduce cycle time and defects rate through lower processing temperature. Furthermore it is expected that complicated shape fittings which was not able to be designed by the conventional PE100 materials could be realized by NOVATECTM HD HE222W.



Fig. 8

n

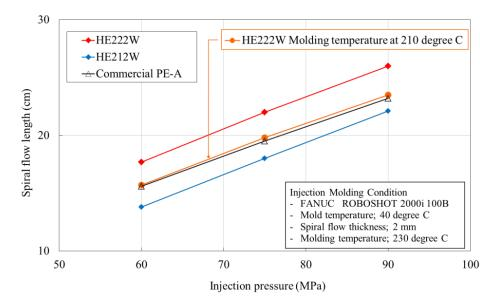


Fig. 9 Processability data-3: relationship between injection pressure and spiral flow length

7

Fig.10 shows the surface of the injection molded flat plate (2mm thickness) made from NOVATECTM HD HE222W and PE-B (HLMFR 9g/10min). In case of NOVATECTM HD HE222W, flow mark does not appear on the surface. This result suggests that NOVATECTM HD HE222W could give better surface finish of fittings than conventional PE100 material.





Fig. 10 Comparison of injection molded plate surface

CONCLUSION

By precise control of molecular architecture using AMSLP, we succeeded to develop new high flow PE100 material (NOVATECTM HD HE222W) with excellent balance between durability and processability. In spite of its high HLMFR of 18g/10min, it has the durability far exceeding the requirements of ISO 4427/4437, and also can exceed the property requirements defined by PE100+ association.

In Table 4, we summarize the effects and merits gained from using NOVATECTM HE222W.

We hope that NOVATECTM HD HE222W will play a part to improve the production efficiency of PE pipe industry and contribute to the establishment of sustainable society.

Extrusion molding	Injection molding
Improved effects • Reduction of material temperature • Reduction of motor load • Reduction of material pressure • Increase of through-put	Improved effects • Reduction of material temperature • Reduction of injection pressure • Increase in the flow length • Improvement of surface finish
Merits • Energy saving • Defects reduction by low-temperature molding • Increase in production rate • Production cost reduction	Merits • Energy saving • Defects reduction by low-temperature molding • Increase in production rate • Increase of design freedom of fittings • Extended life of machine and mold • Production cost reduction

Table 4 Expected effects and merits by	V NOVATEC ^{1M} HD HE222W	I
--	-----------------------------------	---

REFERENCES

- 1. Damage investigation 4th report of water service in the Great East Japan Earthquake on March 11, 2011, Japan Polyethylene Piping System & Integrated Technology Association for Water Supply (POLITEC), 2013
- 2. T. Yoshikiyo, T. Hattori, "High performance PE100 Material with extraordinary resistance to Slow Crack Growth", *Plastic Pipes Conference13*, Washington, October, 2006
- 3. X. Lu, N. Ishikawa and N. Brown, J. Polym. Sci., 34, 1809, 1996
- 4. E. T. Hsieh and J. C. Randal, *Macromolecules*, 15, 353, 1982
- 5. E. T. Hsieh and J. C. Randal, Macromolecules, 15, 1402, 1982
- 6. ISO 13479, Polyolefin pipes for the conveyance of fluids Determination of resistance to crack propagation Test method for slow crack growth on notched pipes
- 7. ISO 4427, Polyethylene (PE) pipes for water supply Specifications
- 8. ISO 4437, Buried polyethylene (PE) pipes for the supply of gaseous fuels Metric series Specifications
- 9. ISO 9080, Plastics piping and ducting systems Determination of long-term hydrostatic strength of thermoplastics materials in pipe form by extrapolation
- 10. ISO 13477, Thermoplastics pipes for the conveyance of fluids Determination of resistance to rapid crack propagation (RCP) Small-scale steady-state test (S4 test)
- 11. T. Piel, E. Zinoecker, F. Mitter, S. Simon, "Fast small scale method to predict materials resistance to rapid crack propagation", *Plastic Pipes Conference16*, Barcelona, September, 2012

ANNEX A

Property	Test Method	PE 100+ Association requirements	
Creep Rupture Strength	Pressure test at20°C and 12.4 MPa	≧200 (h)	
Stress Crack Resistance	Pipe notch test at 80°C and 9.2 bar	≧500 (h)	
Resistance to Rapid Crack Propagation	S4 Test at 0°C	Pc≧10 bar	

PE 100+ Association required quality of materials